

MANAGEMENT DISCUSSION AND ANALYSIS OF THE FINANCIAL POSITION AND RESULTS OF OPERATIONS FOR THE THREE MONTHS ENDED MARCH 31, 2024

Stated in Canadian Funds

Dated May 2, 2024

FOR THE THREE MONTHS ENDED MARCH 31, 2024
EXPRESSED IN CANADIAN DOLLARS
REPORT TO SHAREHOLDERS AND MANAGEMENT DISCUSSION AND
ANALYSIS

TO OUR SHAREHOLDERS

This Management discussion and Analysis of the financial condition and results of operation ("MD&A") of Sterling Metals Corp. ("Sterling" or the "Company") should be read in conjunction with Sterling's unaudited interim condensed financial statements for the three months ended March 31, 2024 and 2023, and related notes therein.

Except as otherwise indicated, all financial data in this MD&A have been prepared in accordance with IFRS Accounting Standards ("IFRS") issued by the International Accounting Standards Board ("IASB") and interpretations of the IFRS Interpretations Committee ("IFRIC").

All dollar amounts in this MD&A are reported in Canadian dollars except where otherwise indicated. As of March 31, 2024, the Company had working capital of \$2,893,441 and had reported a net loss of \$1227,281 for the three months ended March 31, 2024, (net loss of \$1,564,255 for the year ended December 31, 2023). The Company has yet to achieve profitable operations and has an accumulated deficit of \$54,801,199 as of March 31, 2024. These continuing losses indicate the existence of a material uncertainty that may cast significant doubt about the Company's ability to continue as a going concern.

The Company is subject to risks and challenges similar to companies in a comparable stage of exploration and development. The Company's ability to continue as a going concern is dependent upon the ability to obtain financing and to ultimately achieve and maintain profitable operations. Should profitable operations not be achieved, the Company will be required to obtain supplementary funding. The ability of the Company to achieve these objectives cannot be assured at this time and accordingly, these matters may cast significant doubt on the Company's ability to continue as a going concern. The Company's financial statements do not reflect adjustments that would be necessary if the going concern assumption was not appropriate, in which case adjustments that could be material to the carrying values of the assets and liabilities, the reported expenses and the statement of financial position reclassifications would be necessary.

Further information about the company, its operations and other continuous disclosure documents, including the Company's press releases and interim quarterly reports are available through its filings with the securities regulatory authorities in Canada at www.sedarplus.ca and are also available on the Company's website www.sterlingmetals.ca.

FORWARD-LOOKING STATEMENTS

This MD&A contains certain forward-looking information and forward-looking statements, as defined in applicable securities laws (collectively referred to herein as "forward-looking statements"). These statements relate to future events or the Company's future performance. All statements other than statements of historical fact are forward-looking statements. Often, but not always, forward-looking statements can be identified by the use of words such as "plans", "expects", "is expected", "budget", "scheduled", "estimates", "continues", "forecasts", "projects", "predicts", "intends", "anticipates" or "believes", or variations of, or the negatives of, such words and phrases, or state that certain actions, events or results "may", "could", "would", "should", "might" or "will" be taken, occur or be achieved. Forward-looking statements involve known and unknown risks, uncertainties and other factors that may cause actual results to differ materially from those anticipated in such forward-looking statements. The forward-looking statements in this MD&A speak only as of the date of this MD&A or as of the date specified in such statement.

FOR THE THREE MONTHS ENDED MARCH 31, 2024 EXPRESSED IN CANADIAN DOLLARS

REPORT TO SHAREHOLDERS AND MANAGEMENT DISCUSSION AND ANALYSIS

The following table outlines certain significant forward-looking statements contained in this MD&A and provides the material assumptions used to develop such forward-looking statements and material risk factors that could cause actual results to differ materially from the forward-looking statements.

Forward-Looking Information	Key Assumptions	Most Relevant Risk Factors
Future funding for ongoing	The Company will be able to raise	The Company has disclosed that this
operations	these funds	may be difficult and failure to raise
		these funds will materially impact
		the Company's ability to continue as
		a going concern

Inherent in forward-looking statements are risks, uncertainties, and other factors beyond the Company's ability to predict or control. Please also make reference to those risk factors in the "Risk Factors" section below. Readers are cautioned that the preceding table does not contain an exhaustive list of the factors or assumptions that may affect the forward-looking statements, and that the assumptions underlying such statements may prove to be incorrect. Actual results and developments are likely to differ, and may differ materially from those expressed or implied by the forward-looking statements contained in this MD&A.

Forward-looking statements involve known and unknown risks, uncertainties and other factors that may cause the Company's actual results, performance, or achievements to be materially different from any of its anticipated results, performance or achievements expressed or implied by forward-looking statements. All forward-looking statements herein are qualified by this cautionary statement. Accordingly, readers should not place undue reliance on forward-looking statements. The Company undertakes no obligation to update publicly or otherwise revise any forward-looking statements whether as a result of new information or future events or otherwise, except as may be required by law. If the Company does update one or more forward-looking statements, no inference should be drawn that it will make additional updates with respect to those or other forward-looking statements, unless required by law.

CORPORATE OVERVIEW

Sterling Metals Corp. is a mining and mineral exploration corporation focused on the discovery, acquisition, and development of potential mineral deposits globally.

The Company is listed on the TSX Venture Exchange (the "Exchange" or "TSX-V") where it trades under the symbol "SAG".

FOR THE THREE MONTHS ENDED MARCH 31, 2024
EXPRESSED IN CANADIAN DOLLARS
REPORT TO SHAREHOLDERS AND MANAGEMENT DISCUSSION AND
ANALYSIS

MINERAL EXPLORATION PROPERTIES

SAIL POND PROJECT



Figure 1. Sail Pond Project Area Access Road and Trenching at Heimdall Zone, looking towards the north

PROPERTY PAYMENT

In consideration for the purchase of the Project, on signing of the Definitive Agreement (the "Agreement"), the Company issued 5,899,125 common shares of the Company on a post-consolidation basis, representing approximately, to Altius Resources Inc. ("Altius"). Altius also holds a 0.5% NSR royalty over the project. A 1.5% NSR is held by Mr. Tony Kearney, the initial finder of the Sail Pond asset of which 1% can be purchased from Mr. Kearney for \$1,000,000 by Altius.

Additionally, the Company issued 606,061 common shares to Altius on February 1, 2021, at a price of \$0.33 per common share. The issuance settled \$200,000 that was owing to Altius as part of the Company's acquisition of the Sail Pond Project. The transaction was approved by the TSX Venture Exchange on October 2, 2020. Sterling Metals has earned 100% of this project by incurring over \$1,500,000 in exploration expenditures on the project prior to September 30, 2021

FOR THE THREE MONTHS ENDED MARCH 31, 2024
EXPRESSED IN CANADIAN DOLLARS
REPORT TO SHAREHOLDERS AND MANAGEMENT DISCUSSION AND
ANALYSIS

PROJECT LOCATION

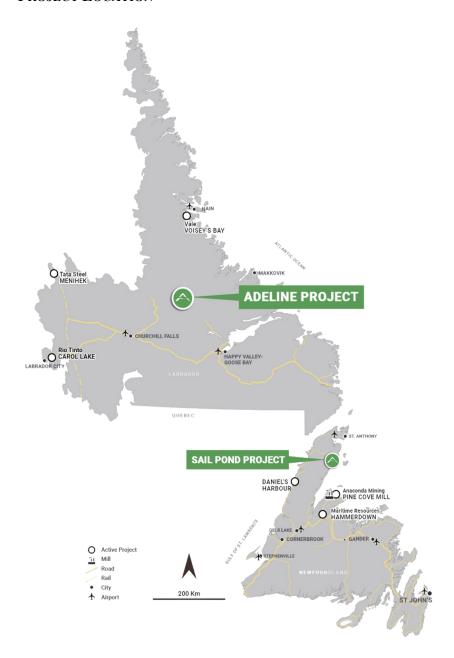


Figure 2. Sail Pond and Adeline project locations within Newfoundland and Labrador.

The Sail Pond project is comprised of 13,500 Ha and is located on Newfoundland's Great Northern Peninsula, eastern Canada. The property is easily accessible by a series of paved highways, forest access roads and trails. Adjacent to many regional services and within 32 km of the St. Anthony regional airport and the access roads are 20km north of

FOR THE THREE MONTHS ENDED MARCH 31, 2024 EXPRESSED IN CANADIAN DOLLARS

REPORT TO SHAREHOLDERS AND MANAGEMENT DISCUSSION AND ANALYSIS

the town of Roddickton, which Sterling utilizes for core logging and its exploration base. The company has a 100% interest in the Sail Pond project which is subject to a 2% NSR.

GEOLOGICAL SETTING

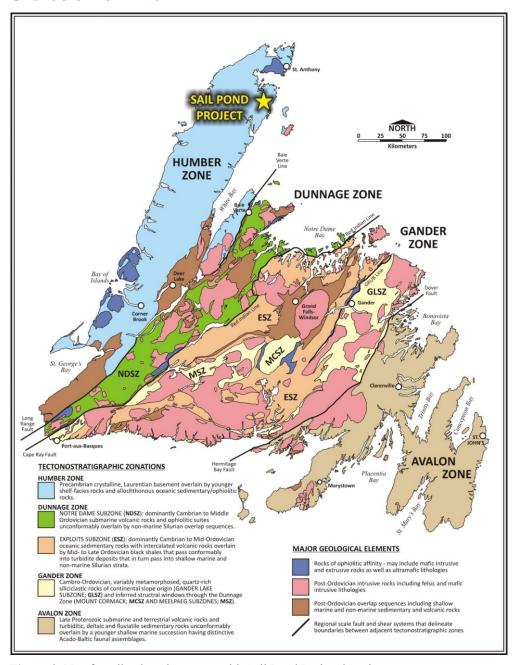


Figure 3. Newfoundland geology map with Sail Pond Project location.

FOR THE THREE MONTHS ENDED MARCH 31, 2024
EXPRESSED IN CANADIAN DOLLARS
REPORT TO SHAREHOLDERS AND MANAGEMENT DISCUSSION AND
ANALYSIS

The high-grade silver (Ag) with copper (Cu), lead (Pb), zinc (Zn) and antimony (Sb) mineralization found at Sail Pond is unique for eastern Canada Laurentian Margin – Humber Tectonostratigraphic Zone.

The mineralization is distinguished by thick, massive sequences of pervasively altered (i.e. silica \pm calcite \pm sericite) dolostone (or dolomitized limestone) of the St. George Group (possibly Catoche and/or Aguathuna formations). Commonly, these dolostones are folded and bounded by shear zones or thrust faults, and often deform brittlely. Conjugate quartz veins are the predominant host for the Ag-Cu-Pb-Zn-Sb mineralization and are found almost entirely within sequences or blocks of massive dolostone. Quartz veins can constitute upwards of 30-40 volume percent of the exposed rock, with individual quartz veins generally less than 10 cm in thickness but can reach up to 2 m in some locations. Mineralization has been observed in both sets of quartz veins. Similar styles of mineralization are present throughout the property, albeit hosted in narrower units (0.5 to 5 m widths) of dolostone, and there has been little work conducted thus far to evaluate these areas.

Sulphide mineralization at Sail Pond is comprised mostly of chalcocite, tetrahedrite, tennantite, sphalerite, boulangerite, galena and locally trace to minor amounts of pyrite, bornite, covellite, mimetite, sulfosalts, fluorite and apatite. Silver is almost exclusively associated with the tetrahedrite and the copper is dominantly found in chalcocite. Mineralization is generally within, or spatially associated with quartz veins; as open-space infilling (clots), disseminations, and as vein-parallel massive bands or veinlets.

FOR THE THREE MONTHS ENDED MARCH 31, 2024
EXPRESSED IN CANADIAN DOLLARS
REPORT TO SHAREHOLDERS AND MANAGEMENT DISCUSSION AND
ANALYSIS

RECENT EXPLORATION WORK AT SAIL POND PROJECT

On November 15, 2023, the Company announced the results of the 2023 drilling campaign at Sail Pond. The program included 2,058m from 8 drill holes, all NQ core holes. Drilling targeted four distinct target areas based on the Orion 3D geophysical survey as well as an interpreted structural trend from Heimdall North zone. The highest-grade intervals from the campaign came from the holes SP-23-084 and SP-23-085 targeting the structural trend from Heimdall North and these holes extended the mineralization 200m from previous intersections. The structures were interpreted from LiDAR data, which displayed the convergence of two prominent structures. The mineralization remains open on trend to the north (Figure 4).

Key 2023 Exploration Highlights at Sail Pond:

A total of 8 drill holes covering 2,058 m were completed, focusing on 4 distinct target areas defined by the Orion 3D geophysical survey (the "Orion survey").

Drilling extended high-grade silver-copper mineralization 200 m beyond previous intersections and the area remains open to the north.

The new extension of the Heimdall North Zone discovered through structural interpretation of the project lidar, graded 932 g/t Ag, 4.51% Cu over 0.3 m starting at 209 m depth in hole SP-23-085 (Figure 5) and 303 g/t Ag, 1.26% Cu and 5.59% Pb over 0.3 m starting at 279.9 m.

The Company recently completed physical property studies using the relevant core from Sail Pond and its new structural understanding to delineate areas of interest for higher permeability where economic quantities of high-grade sulfides are trapped.

Drilling at the four Orion 3D geophysical targets did not intersect significant mineralization. Two of the holes were unable to reach the target depth due to a wide fault zone containing sand. The other holes intersected argillite with pyrite mineralization, which explains the geophysical anomalies.

FOR THE THREE MONTHS ENDED MARCH 31, 2024
EXPRESSED IN CANADIAN DOLLARS
REPORT TO SHAREHOLDERS AND MANAGEMENT DISCUSSION AND
ANALYSIS

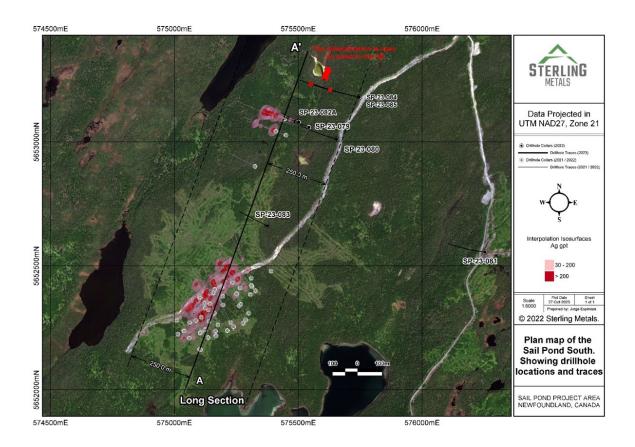


Figure 4. Plan map of Heimdall and Heimdall North Zones at Sail Pond with drill hole locations.

FOR THE THREE MONTHS ENDED MARCH 31, 2024
EXPRESSED IN CANADIAN DOLLARS
REPORT TO SHAREHOLDERS AND MANAGEMENT DISCUSSION AND
ANALYSIS



Figure 5. Drill core photo of high-grade mineralization in hole SP-23-085 from 208.97m to 209.29m

On May 8, 2023 the Company announced the completion and results from the Orion survey completed at Sail Pond. Notable highlights include:

Orion Survey Highlights

- Four new exploration targets identified
- Favorable geology mapped to a depth of 2 kilometres
- Strong anomaly beneath newly discovered Heimdall North Zone (hole SP-22-064)
- Survey covered 1.4km of the 14km mineralization trend
- Permits submitted for summer drilling to test anomalies

FOR THE THREE MONTHS ENDED MARCH 31, 2024 EXPRESSED IN CANADIAN DOLLARS

REPORT TO SHAREHOLDERS AND MANAGEMENT DISCUSSION AND ANALYSIS

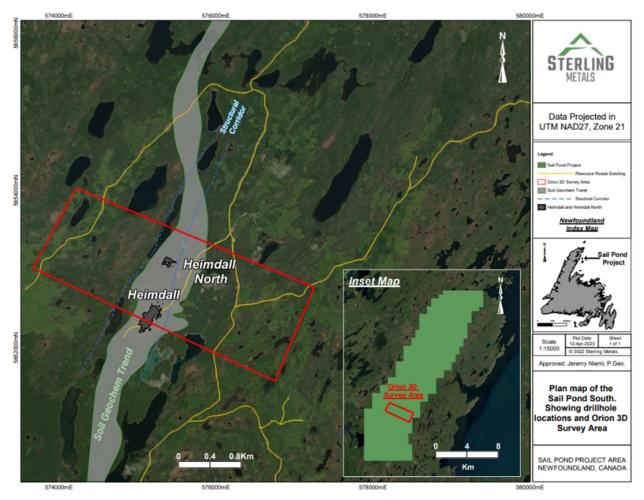


Figure 6. Plan map of Orion 3D survey area at Sail Pond Project.

The Deep Orion 3D Swath DCIP and MT Survey employed state-of-the-art 3D ground geophysical techniques on a priority area which includes the Heimdall and Heimdall North Zones. The survey was designed with 200 m spaced lines and readings between lines to generate a 3D interpretation of key structural controls on mineralization and to identify potential high-grade feeder zones as exploration targets. The survey utilized 3 km long lines for deep viewing measuring IP (chargeability) to locate potential sulphide mineralization bodies to 500 m depth, and MT (resistivity) to map favorable host geology to 2 km depth.

The deep-looking Orion survey uncovered several new IP anomalies and successfully mapped the favorable anticline geology of the host dolostone unit to 2 km depth. Cross-cutting north-east trending structures, potentially mineral-bearing, were also identified. In total 1.5 km of the 14 km trend at Sail Pond was surveyed as a test before covering larger sections of the property. The results of this survey have isolated four new exploration targets, including a strong IP anomaly coincident with a resistivity high discovered beneath the new Heimdall North Zone and SP-22-064. Permits for summer drilling have been submitted, and plans are underway to test these anomalies in the coming months. Additionally, an airborne geophysics survey is planned to scan the entire property based on drill results. As shown in Figure 4, the final footprint of the Orion survey was focused on the most prospective area surrounding the

FOR THE THREE MONTHS ENDED MARCH 31, 2024 EXPRESSED IN CANADIAN DOLLARS

REPORT TO SHAREHOLDERS AND MANAGEMENT DISCUSSION AND ANALYSIS

Heimdall and Heimdall North Zones. Two of the new targets are in proximity to the Heimdall North Zone and displayed in Figure 5.

A 2058m drill program to test the IP/MT chargeability anomalies was completed in early July 2023 with the drill results reported on November 15, 2023.

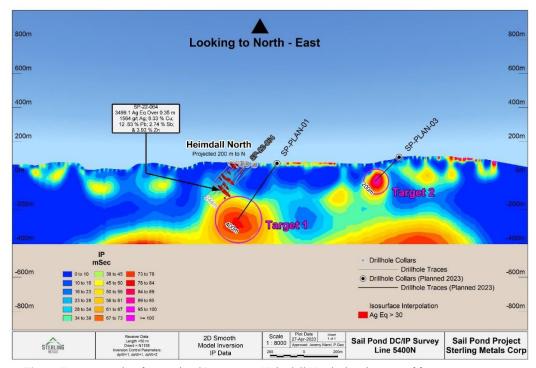


Figure 7. Cross section from Orion 3D survey at Heimdall North showing two of four new targets.

ADELINE COPPER-SILVER PROJECT

PROPERTY PAYMENT

On March 6, 2023, the Company entered into an option agreement ("Adeline Property Option Agreement") with Chesterfield Resources Plc, and its wholly owned subsidiary, Chesterfield (Canada) Inc. (collectively "Chesterfield") to purchase from Chesterfield, 100% of the Adeline Copper-Silver project in Labrador. In consideration for the purchase of the Project, on signing of the Definitive Agreement (the "Agreement"), the Company made a cash payment of \$100,000. On approval of the transaction by the TSX Venture Exchange on March 23, 2023, the Company issued 4,500,000 common shares of the Company, to Chesterfield Resources Plc., and made an additional cash payment of \$300,000 to Chesterfield (Canada) Inc. Other key conditions of the option purchase agreement include the issuance of an additional 4,500,000 common shares of the Company on or before November 30, 2024, and an additional cash payment of \$400,000 on or before November 30, 2024.

FOR THE THREE MONTHS ENDED MARCH 31, 2024 EXPRESSED IN CANADIAN DOLLARS

REPORT TO SHAREHOLDERS AND MANAGEMENT DISCUSSION AND ANALYSIS

PROJECT LOCATION

Comprised of roughly 30,000 hectares and a 44 km strike of copper-silver-rich terrain, the Adeline project is located in Labrador, Canada, close to road, rail, and power infrastructure and within 500 km of the Sail Pond project, allowing for strong economies of scale for exploration (Figure 6).



Figure 8: Adeline Project in Labrador, Canada

Possessing a robust early-stage exploration database including regional airborne magnetics, ground Induced Polarization (IP), extensive geological mapping and over 250 surface samples assaying as high as 26.9% copper (Cu), Adeline exhibits strong geological comparisons with preferred epigenetic sediment-hosted copper deposits such as Udokan . In addition to the land package, the Project has a pipeline of exploration targets at different stages of development including two drill-ready targets at two key prospects, one of which has returned an encouraging intercept of 1.76% Cu and 58.2 g/t Ag over 7.9 m on the edge of a large chargeability anomaly (2011, Playfair hole SL-11-10).\

On July 13, 2023 the company began construction of an all-season camp to support its initial 2000 m drill program.

Recent Exploration Work at Adeline Project

On August 29, 2023 the Company announced the commencement of its 2,000 m inaugural drill program at the Adeline Project. The drill program was designed to test the Ellis Main prospect, which was the subject of recent trenching and past historical work including the strongest mineralization encountered to date in hole SL-11-10 from

FOR THE THREE MONTHS ENDED MARCH 31, 2024 EXPRESSED IN CANADIAN DOLLARS

REPORT TO SHAREHOLDERS AND MANAGEMENT DISCUSSION AND ANALYSIS

90.6 m where 7.9 m @ 1.76% Cu and 56.2 g/t Ag was intercepted on trend from a surface trench of 4.5 m of 2.5% Cu, 94.3 g/t Ag (2011, Playfair Mining Ltd.). The Ellis Main prospect is exposed in a series of 11 trenches along the western end of Seal Lake. Re-modelling of IP data collected by Noranda in the early 90s indicates that the discovery hole intercepted at Ellis was just the very edge of a broad Induced Polarization (IP) anomaly located at the intersection of a prominent crosscutting structure and the key copper mineralization hosting sedimentary beds.

In addition to the Ellis target, multiple targets exist within the 100% owned 44km x 7km basin. These targets continue to be advanced through the compilation and analysis of previous exploration data, re-logging of available core on site and in Goose Bay, and new field work by the on-site geological team.

The inaugural drill program was completed in October 2023 with results announced on December 8, 2023. The highlights include:

A total of 1,930 meters of drilling was completed in 11 drill holes focused on testing the Ellis Main prospect ("Ellis") and the Whiskey target. In addition to the drilling campaign, the Company completed a surface sampling program from outcrops in the Whiskey area.

- Inaugural drilling across the 44km x 7km basin tested two initial targets on opposite ends of the basin, with 10 of 11 holes intersecting copper mineralization, underscoring the robustness of the system (Figure 1)
- At Ellis, 8 holes tested the historic mineralized grey bed at depth and along strike with the following results as shown in Figure 2:
 - o ELS-23-007 intersected an extensive copper zone over a 150m by 100m area, with 25m @ 0.24% Cu and 4.05 g/t Ag, including 2.6m @ 0.87% Cu and 11.54 g/t Ag
 - While the grey bed unexpectedly thinned, drilling intersection a mafic sill, a rock type differing from initial expectations, though typical in systems of this nature
 - Notably, visuals confirmed 6 copper minerals across this 25m wide zone with extensive copper oxides suggesting potential at depth of sulphide accumulations
- At Whiskey located 25km east of Ellis, 3 holes showed pinching of the grey bed with narrower mineralization including:
 - o WHS-23-010 intersected 3.1m @ 0.96% Cu and 11.78 g/t Ag, including 0.7m @ 3.54% Cu and 46 g/t Ag
 - WHS-23-011 which intersected 2.1m @ 1.20% Cu and 16.43 g/t Ag and 0.6m @ 3.22% Cu and 46 g/t Ag
- Additionally, encouraging sampling of outcrops south of drilling in the Whiskey area showed additional emerging copper trends on the eastern portion of the basin with 17 samples grading higher than 0.5% Cu and up to 2.44% Cu
- Camp was winterized prior to demobilization and a drill remains on site for future drill program

FOR THE THREE MONTHS ENDED MARCH 31, 2024 EXPRESSED IN CANADIAN DOLLARS

REPORT TO SHAREHOLDERS AND MANAGEMENT DISCUSSION AND ANALYSIS

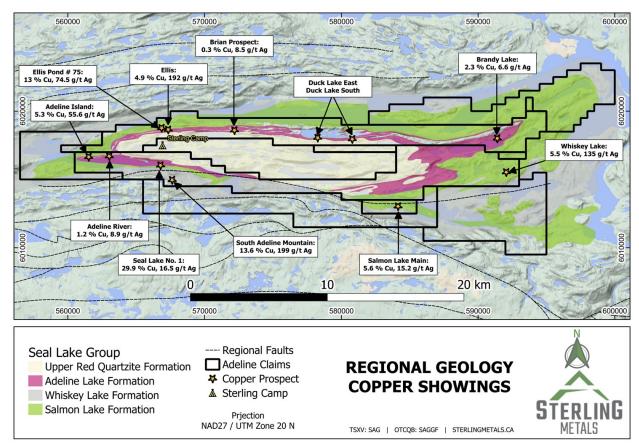


Figure 9. Ellis Main Prospect and additional copper occurrences at the Adeline Project.

COPPER ROAD COPPER PROJECT

On February 13, 2024 the Company entered into a definitive share purchase agreement (the "Agreement"), with Copper Road Resources Inc. (the "Vendor") and its wholly-owned subsidiary, 100797918 Ontario Inc. (the "Subsidiary") to acquire 100% interest in the Copper Road Project ("Copper Road" or the "Project"), from Copper Road Resources Inc. (TSXV: CRD), arm's length parties to the Company (the "Transaction"). Copper Road is located 80km north of Sault Ste. Marie, Ontario, Canada.

In order to effect the Transaction, the Vendor will assign all its right, title and interest to the Project, including two option agreements (the "Option Agreements"), to the Subsidiary. The Company will acquire, by way of an exempt takeover bid, all of the issued and outstanding common shares (the "Purchased Shares") in the capital of the Subsidiary from the Vendor, in consideration, of the issuance to the Vendor such number of common shares (the "Common Shares") in the capital of the Company which is equal to 49% of the issued and outstanding Common Shares immediately upon closing of the Transaction, and aggregate cash payments of \$460,000 to the Vendor, comprised of \$200,000 upon execution of the Agreement (paid on March 1, 2024) and \$260,000 upon closing of the Transaction. The Subsidiary currently holds a 100% interest in the Copper Road Project, an exploration stage property and will be accounted for as an asset acquisition by the Company. The completion of the Transaction is subject to the satisfaction of certain conditions precedent, including but not limited to receipt of all necessary consents, including the consent of the assignment of the Option Agreements to the Subsidiary by the optionors to the Option Agreements, approvals and other authorizations of any regulatory authorities, including but not limited to the approval of the TSX Venture Exchange and the approval of the shareholders of the Vendor (approval received April 30, 2024 by shareholder vote).

FOR THE THREE MONTHS ENDED MARCH 31, 2024 EXPRESSED IN CANADIAN DOLLARS

REPORT TO SHAREHOLDERS AND MANAGEMENT DISCUSSION AND ANALYSIS

QUALIFIED PERSON

The technical information in this MD&A has been prepared in accordance with the Canadian regulatory requirements set out in National Instrument 43-101 ("NI 43-101") and reviewed and approved by Jeremy Niemi, P.Geo. (Ontario), Senior Vice President of Exploration and Evaluation for Sterling Metals, is the Qualified Person as defined by National Instrument 43-101, Standards of Disclosure for Mineral Projects. Mr. Niemi is responsible for the scientific and technical data presented herein and has reviewed and approved this project summary. Mr. Niemi is a Qualified Person under NI 43-101.

Property Rights and Evaluation and Exploration Assets

The following table summarizes the carrying value of the Company's property rights and evaluation and exploration assets as of March 31, 2024.

		Sail Pond	Adeline	Copper road	Total
Carrying amount					
Balance January 1, 2023	\$	8,758,671	\$ -	\$ -	\$ 8,758,671
Acquisitions					
Cash		\$ -	\$ 400,000	\$ -	\$ 400,000
Common shares issued		-	765,000	-	765,000
Exploration					
Drilling		348,249	812,908	-	1,161,157
Field and administration		441,112	943,186	-	1,384,298
Geological and Geophysical services		534,140	402,691	-	936,831
Assays		137,815	86,126	-	223,941
Prospecting		3,325	-	-	3,325
Depreciation and amortization capitalized		7,802	20,016	-	27,818
Balance December 31, 2023	\$	10,231,114	\$ 3,429,927	\$ -	\$13,661,041
Acquisitions					
Cash		\$ -	\$ -	\$ 200,000	\$ 200,000
Common shares issued		-	-	-	-
Exploration					
Drilling		-	-	-	-
Field and administration		-	9,899	-	9,899
Geological and Geophysical services		-	153,495	-	153,495
Assays		6,301	3,173	-	9,474
Prospecting		-	-	-	-
Depreciation and amortization capitalized	_	3,063	6,834	-	9,897
Balance March 31, 2024		\$10,240,478	\$3,603,328	\$200,000	\$14,043,806

FLOW THROUGH FINANCINGS

A summary of the changes in the Company's flow-through share premium liability was as follows:

FOR THE THREE MONTHS ENDED MARCH 31, 2024 EXPRESSED IN CANADIAN DOLLARS

REPORT TO SHAREHOLDERS AND MANAGEMENT DISCUSSION AND ANALYSIS

Flow-Through Share Premium Liability	
Balance December 31, 2022	\$ 71,370
Flow-through share premium on the issuance of flow-through common share units (Note 11 (b))	740,784
Issuance costs allocated to the flow-through share premium liability	(78,398)
Settlement of flow-through share premium liability on incurrence of eligible expenditures Balance December 31, 2023	(336,893) \$ 396,863
Flow-through share premium on the issuance of flow-through common share units (Note 11 (b))	-
Issuance costs allocated to the flow-through share premium liability	-
Settlement of flow-through share premium	
liability on incurrence of eligible expenditures Balance March 31, 2024	(42,030) \$ 354,833

As of March 31, 2024, the Company had yet to settle all of the flow-through share liability by renouncing eligible exploration expenditures on the April 2023 flow through issuance. The Company must spend an additional \$1,191,144 by December 31, 2024, to satisfy its expenditure renunciation commitments.

Subsequent to March 31, 2024, the Company received a grant from the government of Newfoundland & Labrador in the amount of \$225,000 for exploration work carried out on its projects in the province. The Company is required to spend an additional \$225,000 in eligible flow through expenditures by December 31, 2024, as a result of receiving the grant, bringing the total required expenditures to \$1,416,144 needed to satisfy its expenditure renunciation commitments.

FOR THE THREE MONTHS ENDED MARCH 31, 2024 EXPRESSED IN CANADIAN DOLLARS

REPORT TO SHAREHOLDERS AND MANAGEMENT DISCUSSION AND ANALYSIS

RESULTS OF OPERATIONS

	Three Months	Three Months	
	Ended	Ended	Percentage
	Mar-31-2024	Mar-31-2023	Change
General and administration	54,632	74,413	(26.6%)
Investor relations	96,411	118,683	(18.8%)
Management and Director fees	97,179	97,179	0.0%
Consulting fees	-	-	n/a
Share based compensation	-	235,400	n/a
Professional fees	27,299	35,607	(23.3%)
Exploration costs	-	-	n/a
Net operating loss for the period	(275,521)	(561,282)	(50.9%)
Recovery of flow-through premium liability	42,030	71,370	(41.1%)
Interest income	6,210	-	n/a
Net loss and comprehensive loss for the period	(227,281)	(489,912)	(53.6%)
Net (loss) per share basic	\$0.00	(\$0.01)	n/a
Net (loss) per share basic	\$0.00	(\$0.01)	n/a

A more detailed breakdown of General and Administration expenses is as follows:

		For the three months ended March 31,			
	2024	2023	Percentage Change		
Office expenses	26,371	22,834	15.5%		
Listing and transfer agent fees	16,583	26,478	(37.4%)		
Insurance (D&O and P&C)	6,198	8,954	(30.8%)		
Travel and entertainment	5,480	16,147	(66.1%)		
	\$ 54,632	74,413	(26.6%)		

The net loss for the three months ended March 31, 2024, was (\$227,281) compared to a net loss of (\$489,212) for the three months ended March 31, 2023. The decrease in net loss during the three months ended March 31, 2024,, can be attributed to the \$235,400 reduction in share based compensation during the quarter when compared to the three months ended March 31, 2023. In addition, the Company experienced a reduction in the recognition of a Recovery of flow-through share premium liability as the Company incurred flow through eligible expenditures on the Adeline property that were capitalized to the project during the period at a lower level than was capitalized to the Sail Pond property during the three months ended March 31, 2023. Management and director fees were in line with the prior period. General and Administration expenses decreased by 26.6%. Investor relation expenses decreased by 18.8%, professional fees decreased by 23.3%. The Company also recorded \$6,210 in interest income during the three months ended March 31, 2024, from GIC investments (that matured on January 15, 2024).

As of March 31, 2024, the flow-through share premium liability was \$354,833. The flow-through share premium liability is reduced as the Company renounces eligible expenditures that are incurred during the year and then recognizes a recovery of the share-premium liability as other compressive income.

FOR THE THREE MONTHS ENDED MARCH 31, 2024 EXPRESSED IN CANADIAN DOLLARS

REPORT TO SHAREHOLDERS AND MANAGEMENT DISCUSSION AND ANALYSIS

The Company's accounting policy is to capitalize all eligible exploration related expenditures to the various projects under development. Capitalized amounts are reviewed for any indications of impairment on a quarterly basis. (See Note 3 in the Company's audited annual financial statements for the year ended December 31, 2023, for additional details).

On April 2, 2024, the Company received \$225,000 in grants from the Government of Newfoundland & Labrador for exploration expenditures incurred on the Adeline project in 2023. The Company has to incur an additional \$1,416,144 in eligible expenditures in order to satisfy its flow through expenditure renunciation commitments.

SUMMARY OF QUARTERLY RESULTS

Three months ended	31-Mar-24	31-Dec-23	30-Sep-23	30-Jun-23	31-Mar-23	31-Dec-22	30-Sep-22	30-Jun-22
Total revenue	-	-	-	-	-	-	-	-
Loss for the period	(\$227,281)	(\$170,696)	(\$95,070)	(\$808,577)	(\$489,912)	(\$72,955)	(\$198,503)	(\$1,072,050)
Comprehensive Loss	(\$227,281)	(\$170,696)	(\$95,070)	(\$808,577)	(\$489,912)	(\$72,955)	(\$198,503)	(\$1,072,050)
Loss per share	\$0.00	\$0.00	\$0.00	(\$0.01)	(\$0.01)	\$0.00	\$0.00	(\$0.02)
Total assets	\$17,543,359	\$17,893,675	\$18,152,459	\$18,642,044	\$12,860,915	\$12,438,595	\$12,824,198	\$12,839,637
Working capital	\$2,893,441	\$3,493,589	\$4,519,674	\$6,044,159	\$1,946,318	\$3,230,200	\$4,204,013	\$5,859,860

The net loss and comprehensive loss for the three months ended March 31, 2024, was comprised of management and director compensation, investor relations activity expenses, legal and accounting fees and general and administrative expenses that were partially off-set by a recognition of a gain on the settlement of flow-through share premium liability on eligible exploration expenses that were incurred during the quarter and interest income earned on GIC deposits during the quarter. The net loss and comprehensive loss for the three months ended December 31, 2023, was comprised of management and director compensation, investor relations activity expenses, share based compensation expense, consulting and legal fees and general and administrative expenses partially off-set by a recognition of a gain on the settlement of flow-through share premium liability on eligible exploration expenses that were incurred during the quarter and interest income earned on GIC deposits during the quarter. The net loss and comprehensive loss for the three months ended September 30, 2023, was comprised of management and director compensation, investor relations activity expenses, share based compensation expense, consulting and legal fees and general and administrative expenses partially off-set by a recognition of a gain on the settlement of flow-through share premium liability on eligible exploration expenses that were incurred during the quarter and interest income earned on GIC deposits during the quarter. The net loss and comprehensive loss for the three months ended June 30, 2023, was comprised of management and director compensation, investor relations activity expenses, share based compensation expense, consulting and legal fees and general and administrative expenses partially off-set by a recognition of a gain on the settlement of flow-through share premium liability on eligible exploration expenses that were incurred during the quarter. The net loss and comprehensive loss for the three months ended March 31, 2023, was comprised of management and director compensation, investor relations activity expenses, share based compensation expense, consulting and legal fees and general and administrative expenses. The net loss and comprehensive loss for the three months ended December 31, 2022, was comprised of management and director compensation, investor relations activity expenses, share based compensation expense, consulting and legal fees and general and administrative expenses. The net loss and comprehensive loss for the three months ended September 30, 2022, was comprised of management and director compensation, investor relations activity expenses, share based compensation expense, consulting and legal fees and general and administrative expenses. The net loss and comprehensive loss for the three months ended June 30, 2022, was comprised of management and director compensation, investor relations activity expenses, share-based compensation expense, consulting and legal fees and general and administrative expenses.

FOR THE THREE MONTHS ENDED MARCH 31, 2024 EXPRESSED IN CANADIAN DOLLARS

REPORT TO SHAREHOLDERS AND MANAGEMENT DISCUSSION AND ANALYSIS

SELECTED ANNUAL INFORMATION

Selected Annual Information	Dec-31-2023	Dec-31-2022	Dec-31-2021	
	\$	\$	\$	
Total assets	17,893,675	12,438,595	9,127,117	
Total liabilities	634,353	342,056	272,830	
Operating Loss for the period	1,988,711	(1,843,277)	(1,387,001)	
Comprehensive loss	(1,564,255)	(1,540,747)	(1,375,180)	
Loss per share	(\$0.02)	(\$0.02)	(\$0.03)	

OUTSTANDING SHARES

As at the date of this report the Company had 112,499,425 common shares outstanding, options outstanding of 10,580,000 and 62,487,620 warrants outstanding.

FINANCIAL POSITION AND LIQUIDITY

As of March 31, 2024, the Company's financial instruments consist of cash, cash equivalents, and accounts payable and accrued liabilities. The Company has no speculative financial instruments, derivatives, forward contracts, or hedges.

As of March 31, 2024, the Company had working capital of \$2,893,441 compared to working capital of \$3,493,589 as of December 31, 2023.

FINANCIAL INSTRUMENTS AND RISK MANAGEMENT

a) Financial instrument classification and measurement

Financial instruments of the Company carried on the Statement of Financial Position are carried at amortized cost. There are no significant differences between the carrying value of financial instruments and their estimated fair values as of March 31, 2024, and December 31, 2023, due to the immediate or short-term maturities of the financial instruments.

b) Credit risk

Credit risk is the risk that one party to a financial instrument will fail to discharge an obligation and cause the other party to incur a financial loss. It is management's opinion that the Company is not exposed to significant credit risk arising from these financial instruments. The Company limits credit risk by entering into business arrangements with high credit-quality counterparties. Thus, the credit risk associated with other receivables is also considered to be negligible. There have not been any changes in the exposure to risk or the Company's objective, policies, and processes for managing the risk.

c) Interest rate risk

Interest rate risk is the risk of losses that arise as a result of changes in contracted interest rates. The Company is not exposed to significant interest rate risk. There have not been any changes in the exposures to risk or the Company's objectives, policies, and processes for managing risk.

d) Liquidity risk

Prudent liquidity risk management implies always maintaining sufficient cash, liquid investments and committed credit facilities to meet the Company's commitments as they arise. The Company manages liquidity risk by

FOR THE THREE MONTHS ENDED MARCH 31, 2024 EXPRESSED IN CANADIAN DOLLARS

REPORT TO SHAREHOLDERS AND MANAGEMENT DISCUSSION AND ANALYSIS

maintaining adequate cash reserves and by continuously monitoring forecast and actual cash flows. Where insufficient liquidity may exist, the Company may pursue various debt and equity instruments for short or long-term financing of its operations.

As of March 31, 2024, the Company had working capital of \$2,893,441 (December 31, 2023 – \$3,493,589) and anticipates that cash on hand and available working capital will be sufficient to fund all the Company's planned expenditures for the next 12 months.

The Company's potential sources of cash flow in the upcoming year will be, possible equity financings, loans, lease financing and entering into joint venture agreements, or any combination thereof. There have not been any changes in the exposure to risk or the Company's objectives, policies, and processes for managing the risk.

RISKS RELATED TO PROPERTY TITLE

Although the Company has taken steps to verify the title to the properties on which it is conducting its exploration, development and mining activities, these procedures do not guarantee the Company's title. Property title may be subject to government licensing requirements or regulations, unrestricted prior agreements, unregistered claims, aboriginal land claims and non-compliance with regulatory and environmental requirements. The Company's mining and exploration activities are subject to laws and regulations relating to the environment, which are continually changing, and generally becoming more restrictive. The Company believes its operations are materially in compliance with all applicable laws and regulations. The Company has made, and expects to make in the future, expenditures to remain in compliance.

CAPITAL RESOURCES

The Company has no recent history of profitable operations. Therefore, it is subject to many risks common to comparable companies, including under-capitalization, cash shortages and limitations with respect to personnel, financial and other resources as well as a lack of adequate revenues.

It may be necessary for the Company to arrange for additional financing to meet its on-going exploration and overhead requirements.

Management believes it will be able to raise equity capital as required in the long term, but recognizes the risks attached thereto. Although the Company successfully completed a financing during the current period, there can be no assurance that it will be able to obtain adequate financing in the future or that the terms of such financing may be favourable.

CAPITAL MANAGEMENT

The Company's capital consists of shareholders' equity in the amount of \$17,032,041 as of March 31, 2024 (December 31, 2023: \$17,259,322). The Company's objective when managing capital is to maintain adequate levels of funding to support the development of its businesses and maintain the necessary corporate and administrative functions to facilitate these activities. This is done primarily through equity financing, selling assets, and incurring debt. Future financings are dependent on market conditions and there can be no assurance the Company will be able to raise funds in the future. The Company invests all capital that is surplus to its immediate operational needs in short-term, highly liquid, high-grade financial instruments. There were no changes to the Company's approach to capital management during the period. The Company is not subject to externally imposed capital requirements. The Company does not currently have adequate sources of capital to complete its exploration plan, current obligations and ultimately the development of its business, and will need to raise adequate capital by obtaining equity financing, selling assets, and incurring debt. The Company may raise additional debt or equity financing in the near future to meet its current obligations.

FOR THE THREE MONTHS ENDED MARCH 31, 2024 EXPRESSED IN CANADIAN DOLLARS

REPORT TO SHAREHOLDERS AND MANAGEMENT DISCUSSION AND ANALYSIS

OFF-BALANCE SHEET ARRANGEMENTS

The Company has no off-balance sheet arrangements as of March 31, 2024, and as at the date hereof.

RELATED PARTY TRANSACTIONS

Related party transactions are summarized as follows:

		Remuneration or fees		Included in accounts
Name and principal position	Year	(1)	Share based compensation (1)	payable (1)
Mathew Wilson, CEO - management fees ²	2024	\$57,500	\$0	-
_	2023	57,500	41,195	-
Dennis Logan, CFO - management fees ²	2024	\$27,000	\$0	-
	2023	27,000	23,540	-
Jeremy Niemi, VP Exploration ^{2,3}	2024	\$45,000	\$0	-
	2023	45,000	41,195	-
Richard Patricio, Director - director fees	2024	\$6,000	\$0	-
	2023	6,000	23,540	-
Stephen Kieth, Director - director fees	2024	\$6,000	\$0	-
	2023	6,000	11,770	-

⁽¹⁾ Amounts disclosed were paid or accrued to the related party during the three months ended March 31, 2024 and 2023.

These transactions were in the normal course of operations and are measured at their exchange amount, which is the amount of consideration established and agreed to by the related parties.

SEGMENTED INFORMATION

The Company operates in a single reportable operating segment – the acquisition, exploration, and development of mineral properties.

As of March 31, 2024 and December 31, 2023, all of the Company's assets were located in Canada.

NEW ACCOUNTING STANDARDS AND INTERPRETATIONS

New Accounting Standards Issued and Adopted in the Year

New Standards Adopted in the Current Period

There several new standards adopted by the Company during the three months ended March 31, 2024 that did not have any impact on the financial statements.

RISK FACTORS

Companies operating in the mining industry face many and varied kinds of risks. While risk management cannot eliminate the impact of all potential risks, the Company strives to manage such risks to the extent possible and practical. Following are the risk factors most applicable to the Company:

Exploring and developing mineral resource projects bears a high potential for all manner of risks. Additionally, few exploration projects successfully achieve development due to factors that cannot be predicted or foreseen. Moreover, even one such factor may result in the economic viability of a project being detrimentally impacted such that it is neither feasible nor practical to proceed. The Company closely monitors its activities and those factors that could impact them, and employs experienced consulting, engineering, insurance, and legal advisors to assist in its risk management reviews.

⁽²⁾ Amounts paid to the individuals indirectly through companies controlled by the related party.

⁽³⁾ Amounts paid have been capitalized to Property rights, ex[ploration and evaluation assets.

FOR THE THREE MONTHS ENDED MARCH 31, 2024 EXPRESSED IN CANADIAN DOLLARS

REPORT TO SHAREHOLDERS AND MANAGEMENT DISCUSSION AND ANALYSIS

Although the Company has taken steps to verify the title to mineral properties in which it has an interest, in accordance with industry standards for the current stage of exploration of such properties, these procedures do not guarantee the Company's title. Property title may be subject to unregistered prior agreements or transfers and title may be affected by undetected defects.

There can be no guarantees that the Company will be able to obtain or maintain all the necessary licenses and permits to extract and process minerals, explore, develop, or maintain its continued operations, or that the Company will be able to comply with all the conditions imposed.

The Company files applications in the ordinary course to renew the permits associated with its mining and exploration licenses that it deems necessary and/or advisable for the continued operation of its business. Certain of the Company's permits to operate that are associated with the mining license are currently under application for renewal. There is no guarantee that the Company will be able to renew any or all of the necessary permits in order to continue operating and conducting exploration activities on areas covered by licenses and permits that are not renewed or are revoked.

At present the principal activity of the Company is the exploration and development of resource properties. The feasible development of such properties is highly dependent upon the price of ore commodities. A sustained and substantial decline in these commodity prices could result in the write-down, termination of exploration and development work or loss of its interests in identified resource properties. Although such prices cannot be forecasted with certainty, the Company carefully monitors factors that could affect these commodity prices in order to assess the feasibility of its resource projects.

The success of exploration programs, development programs and other transactions related to mining concessions could have a significant impact on the need for capital. If the Company decides to develop one of its properties, it must ensure that it has access to the required capital. The Company could finance its need for capital by using working capital, by arranging partnerships or other arrangements with other companies, through equity financing, by taking on long-term debt or any combination thereof.

The Company is dependent upon the personal efforts and commitments of its existing management. To the extent that management's services would be unavailable for any reason, a disruption to the operations of the Company could result, and other persons would be required to manage and operate the Company.

APPROVAL

The Board of Directors of the Company has approved the disclosure contained in this Management Discussion and Analysis on May 2, 2024.

FOR THE THREE MONTHS ENDED MARCH 31, 2024
EXPRESSED IN CANADIAN DOLLARS
REPORT TO SHAREHOLDERS AND MANAGEMENT DISCUSSION AND
ANALYSIS

A CAUTIONARY NOTE

This document contains "forward-looking information" which may include, but is not limited to, statements with respect to the future financial or operating performance of the Corporation, its subsidiaries and its projects, the future supply, demand, inventory, production and price of minerals, the estimation of reserves and resources, the realization of reserve estimates, the timing and amount of estimated future production, costs of production, capital, operating and exploration expenditures, costs and timing of the development of new deposits, costs and timing of future exploration, requirements for additional capital, government regulation operations, environmental risks, reclamation expenses, title disputes or claims, limitations of insurance coverage and the timing and possible outcome of pending litigation and regulatory matters.

Often, but not always, forward-looking statements can be identified by the use of words such as "plans", "expects", "is expected", "budget", "scheduled", "estimates", "forecasts", "intends", "anticipates", or "believes" or variations (including negative variations) of such words and phrases, or state that certain actions, events or results "may", "could", "would", "might" or "will" be taken, occur or be achieved. Forward-looking statements involve known and unknown risks, uncertainties and other factors which may cause the actual results, performance, or achievements of the Corporation and/or its subsidiaries to be materially different from any future results, performance or achievements expressed or implied by the forward-looking statements. Such factors include, among others, general business, economic, competitive, political and social uncertainties; the actual results of current exploration activities; actual results of reclamation activities; conclusions of economic evaluations; changes in project parameters as plans continue to be refined; future prices of resources; possible variations of ore grade or recovery rates; failure of plant, equipment or processes to operate as anticipated; accidents, labour disputes and other risks of the resource industry; political instability, insurrection or war; delays in obtaining governmental approvals or financing or in the completion of development or construction activities. Although the Corporation has attempted to identify important factors that could cause actual actions, events or results to differ materially from those described in forward-looking statements, there may be other factors that cause actions, events or results to differ from those anticipated, estimated or intended. There can be no assurance that forward-looking statements will prove to be accurate, as actual results and future events could differ materially from those anticipated in such statements. Accordingly, readers should not place undue reliance on forward-looking statements.

Respectfully submitted on behalf of the Board of Directors,

"Mathew Wilson"

Mathew Wilson

President & CEO