

STERLING METALS CORP.

(Formerly Latin American Minerals Inc.)

MANAGEMENT DISCUSSION AND ANALYSIS

OF THE FINANCIAL POSITION AND RESULTS OF OPERATIONS

FOR THE THREE AND NINE MONTHS ENDED SEPTEMBER 30, 2020

Stated in Canadian Funds

Dated on November 30, 2020

FOR THE THREE AND NINE MONTHS ENDED SEPTEMBER 30, 2020 Expressed in Canadian Dollars REPORT TO SHAREHOLDERS AND MANAGEMENT DISCUSSION AND ANALYSIS

TO OUR SHAREHOLDERS

This management's discussion and analysis of the financial condition and results of operation ("MD&A") of Sterling Metals Corp. (formerly Latin American Minerals Inc. ("Sterling" or the "Company") should be read in conjunction with Sterling's unaudited interim condensed financial statements for the three and nine months ended September 30, 2020 and the audited annual consolidated financial statements for the year ended December 31, 2019 and related notes therein.

Except as otherwise indicated, all financial data in this MD&A have been prepared in accordance with International Financial Reporting Standards ("IFRS") issued by the International Accounting Standards Board ("IASB") and interpretations of the International Financial Reporting Interpretations Committee ("IFRIC").

All dollar amounts in this MD&A are reported in Canadian dollars except where otherwise indicated. As at September 30, 2020, the Company had a working capital of \$435,719 and had reported a net loss of (\$387,140) for the nine months ended September 30, 2020, (net loss of (\$277,585) for the year ended December 31, 2019) has yet to achieve profitable operations and has an accumulated deficit of (\$48,420,052). These continuing losses indicate the existence of a material uncertainty that may cast significant doubt about the Company's ability to continue as a going concern.

The Company is subject to risks and challenges similar to companies in a comparable stage of exploration and development. The Company's ability to continue as a going concern is dependent upon the ability to obtain financing and to ultimately to achieve and maintain profitable operations. Should profitable operations not be achieved, the Company will be required to obtain supplementary funding. The ability of the Company to achieve these objectives cannot be assured at this time and accordingly, these matters may cast significant doubt on the Company's ability to continue as a going concern. The Company's consolidated financial statements do not reflect adjustments that would be necessary if the going concern assumption was not appropriate, in which case adjustments that could be material to the carrying values of the assets and liabilities, the reported expenses and the statement of financial position reclassifications would be necessary.

Further information about the company, its operations and other continuous disclosure documents, including the Company's press releases and interim quarterly reports are available through its filings with the securities regulatory authorities in Canada at <u>www.sedar.com</u> and are also available on the Company's website www.sterlingmetals.ca.

FORWARD-LOOKING STATEMENTS

This MD&A contains certain forward-looking information and forward-looking statements, as defined in applicable securities laws (collectively referred to herein as "forward-looking statements"). These statements relate to future events or the Company's future performance. All statements other than statements of historical fact are forward-looking statements. Often, but not always, forward-looking statements can be identified by the use of words such as "plans", "expects", "is expected", "budget", "scheduled", "estimates", "continues", "forecasts", "projects", "predicts", "intends", "anticipates" or "believes", or variations of, or the negatives of, such words and phrases, or state that certain actions, events or results "may", "could", "would", "should", "might" or "will" be taken, occur or be achieved. Forward-looking statements involve known and unknown risks, uncertainties and other factors that may cause actual results to differ materially from those anticipated in such forward-looking statements. The forward-looking statements in this MD&A speak only as of the date of this MD&A or as of the date specified in such statement.

FOR THE THREE AND NINE MONTHS ENDED SEPTEMBER 30, 2020 Expressed in Canadian Dollars REPORT TO SHAREHOLDERS AND MANAGEMENT DISCUSSION AND ANALYSIS

The following table outlines certain significant forward-looking statements contained in this MD&A and provides the material assumptions used to develop such forward-looking statements and material risk factors that could cause actual results to differ materially from the forward-looking statements.

Forward-Looking Information	Key Assumptions	Most Relevant Risk Factors
Future funding for ongoing	The Company will be able to raise	The Company has disclosed that this
operations	these funds	may be difficult and failure to raise
		these funds will materially impact
		the Company's ability to continue as
		a going concern

Inherent in forward-looking statements are risks, uncertainties and other factors beyond the Company's ability to predict or control. Please also make reference to those risk factors in the "Risk Factors" section below. Readers are cautioned that the preceding table does not contain an exhaustive list of the factors or assumptions that may affect the forward-looking statements, and that the assumptions underlying such statements may prove to be incorrect. Actual results and developments are likely to differ, and may differ materially from those expressed or implied by the forward-looking statements contained in this MD&A.

Forward-looking statements involve known and unknown risks, uncertainties and other factors that may cause the Company's actual results, performance or achievements to be materially different from any of its anticipated results, performance or achievements expressed or implied by forward-looking statements. All forward-looking statements herein are qualified by this cautionary statement. Accordingly, readers should not place undue reliance on forward-looking statements. The Company undertakes no obligation to update publicly or otherwise revise any forward-looking statements whether as a result of new information or future events or otherwise, except as may be required by law. If the Company does update one or more forward-looking statements, no inference should be drawn that it will make additional updates with respect to those or other forward-looking statements, unless required by law.

CORPORATE OVERVIEW

Sterling Metals Corp. (formerly Latin American Minerals Inc.) is a mining and mineral exploration corporation focused on the discovery, acquisition and development of potential mineral deposits globally. The Company has a Uranium exploration project in Butt Township, Nipissing District, Ontario Canada.

The Company is listed on the TSX Venture Exchange (the "Exchange" or "TSX-V") where it trades under the symbol "SAG".

On August 24, 2018, the Company entered into an option agreement granting it the right to earn a 100% ownership interest in the Butt Township uranium and rare-earth mineral property in Ontario. The Butt Township property is now the Company's sole focus.

On October 2, 2020 the Company announced that it had formally entered into an option agreement to purchase 100% with Altius Resources Inc. for the Sail Pond silver-copper-lead-zinc project on the Great Northern Peninsula of Newfoundland from Altius Resources Inc. In consideration for the purchase of the Project, on signing of the a Definitive Agreement (the "Agreement"), the Company issued to 58,991,254 common shares of the Company, representing approximately 19.9% of the then outstanding shares of the Company, to Altius Resources Inc. Altius also holds a 2% NSR royalty over the project. Other key conditions of the option purchase agreement include a minimum expenditure commitment on the project of \$500,000 within the first 12 months and \$1,000,000 within the first 3 years of entering into the agreement. Additionally, the Company will issue to Altius an additional \$200,000 in stock on the earlier of 12 months from the date of signing or on the completion of an equity financing of at least \$2,000,000. As part of the Agreement Altius delivered to the Company an updated national instrument 43-101 on the property. The transaction was approved by the TSX Venture Exchange.

FOR THE THREE AND NINE MONTHS ENDED SEPTEMBER 30, 2020 Expressed in Canadian Dollars REPORT TO SHAREHOLDERS AND MANAGEMENT DISCUSSION AND

REPORT TO SHAREHOLDERS AND MANAGEMENT DISCUSSION AND ANALYSIS

On November 6, 2020 the Company announced that it had filed articles of amendment and changed its name to Sterling Metals Corp. from Latin American Minerals Inc.. In addition to the name change, the Company also completed a consolidation of its issued and outstanding shares on the basis of ten (10) pre-consolidation Common Shares for one (1) post-consolidation Common Share. The name change and share consolidation were approved by shareholders of the Company at its annual and special meeting held on October 20, 2020. On November 10, 2020, the common shares commenced trading on the TSX-Venture Exchange under the new ticker symbol SAG. Following the consolidation, the Company now has 29,617,168 common shares issued and outstanding. The change in the number of issued and outstanding Common Shares resulting from the Consolidation has not materially affected any shareholder's percentage ownership in the Company.

MINERAL EXPLORATION PROPERTIES

BUTT TOWNSHIP PROPERTY SUMMARY AND HIGHLIGHTS

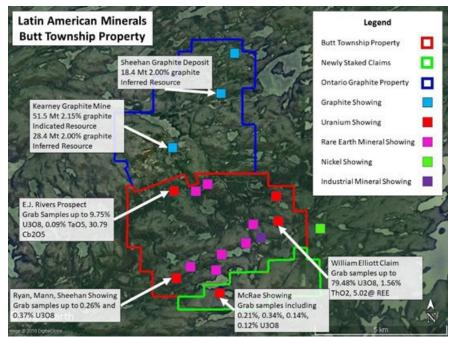
The Company is presently in negotiations with Griftco to further extend the time required to complete the exploration expenditures on the property. Should the Company not be successful the property would revert back to Griftco and the Company would incur an impairment charge of \$265,600, representing the Company's carrying value of the Butt Township property.

The Property consists of 133 mineral claims covering approximately 1,621 hectares in Butt Township, District of Nipissing, Ontario. Uranium and rare-earth bearing pitchblende were discovered on the Property in the early 1900's. The Property lies within the Kiosk geological domain and is underlain by mafic, quartzo-feldspathic, and metapelitic geological units. These various geological units host radioactive granitic pegmatite dikes which contain minerals such as allanite, uraninite, pyrochlore, columbite, and other rare earth and uranium-bearing minerals.

Recent target-generation exploration work has been completed on the Property, including magnetometer and induced polarization geophysical surveys, geological mapping, and prospecting. The Property has never been drilled, but numerous historical trenching and small-scale mining operations have occurred on the Project. Advanced prospects on the Property include: the William Elliot & Mica Lake prospects, discovered in 1919 from which highly selective grab samples returned up to 79.5 % U3O8 along with high-grade rare earth elements; the Ryan, Mann and Sheehan prospect, discovered in 1921 from which selective grab samples returned up to 0.45 % U3O8 over a 3-foot chip sample; the E.J Rivers prospect, discovered in 1953 from which selective grab samples returned values of up to 9.75 % U3O8 along with high-grade rare earth elements. In addition, the Property is contiguous with Ontario Graphite's Kearney Mine property.

FOR THE THREE AND NINE MONTHS ENDED SEPTEMBER 30, 2020 Expressed in Canadian Dollars REPORT TO SHAREHOLDERS AND MANAGEMENT DISCUSSION AND ANALYSIS

To view an enhanced version of this graphic, please visit:



https://orders.newsfilecorp.com/files/5398/40676_7e43c1a194f64a8a_001full.jpg

PROPOSED WORK PROGRAM

A two-phase exploration program has been proposed for the Property, which will cost roughly \$200,000. The first phase, which consists of low impact exploration, will involve: 25 line kilometres of line cutting and ground electromagnetics over known showings and surrounding areas to identify areas prospective for uranium and rare earth element mineralization, and to determine depth extent of known mineralization; a drone survey of 150 line kilometres which will provide a high resolution magnetic map to identify structures as well as an ultra-high resolution orthophoto to assist with prospecting; and a crew of prospectors and geologists will conduct a mapping and sampling program. Phase two of the proposed program consists of extensive surface trenching, mapping, and channel sampling in order to validate historical showings and test newly generated targets. To date the Company has incurred \$65,600 in exploration expenses on the property.

CLAIM STAKING

Following the review of historical and regional geological data, an additional 28 claims were staked. These claims cover the McRae Prospect, from which historical grab samples returned values of up to 0.21%, 0.34%, 0.12%, 0.14%, and 0.005% U3O8, and the interpreted extension of the uranium and rare-earth mineral bearing lithological units which are located at the margins of a magnetic high.

PROPERTY PAYMENT

Pursuant to the option agreement announced on August 24 between LAT and Griftco Corporation, LAT has made a cash payment of CDN \$50,000 and issued a total of 5,000,000 common shares to Griftco. On November 11, 2019, the Company announced that it had amended the terms of its option agreement with Griftco (the "Amended Griftco Agreement"). The following payments and work expenditures are required as part of the Amended Griftco Agreement in order for the Company to exercise its option:

FOR THE THREE AND NINE MONTHS ENDED SEPTEMBER 30, 2020 Expressed in Canadian Dollars

REPORT TO SHAREHOLDERS AND MANAGEMENT DISCUSSION AND ANALYSIS

- the payments of \$50,000 (paid) and the issuance of 5,000,000 (issued) common shares to Griftco on September 27, 2018, the date the TSX V granted approval of the transaction (the "Effective Date");
- the payment of \$25,000 (paid), the issuance of 2,500,000 (issued) Common Shares to Griftco on or before the first anniversary of the Effective Date. The Company has incurred \$65,600 in expenditures on the property up to September 30, 2019 and has until August 20th, 2020 to incur an additional \$134,400 in expenditures on the property.
- the payment of \$25,000, the issuance of 2,500,000 Common Shares to Griftco and the Company incurring a further \$200,000 in expenditures on the Property on or before second anniversary of the Effective Date;
- the payment of \$25,000, the issuance of 2,500,000 Common Shares to Griftco and the Company incurring a further \$500,000 in expenditures on the Property on or before the third anniversary of the Effective Date.

The Company is presently in negotiations with Griftco to further extend the time required to complete the exploration expenditures on the property. Should the Company not be successful the property would revert back to Griftco and the Company would incur an impairment charge of \$265,600, representing the Company's carrying value of the Butt Township property.

QUALIFIED PERSON

A qualified person has not completed sufficient work to verify the historic information on the Property. Also note that the historical grab samples referenced above are selective in nature and may not be representative of mineralization on the Property. The information provides an indication of the exploration potential of the Property.

The technical information in this press release has been prepared in accordance with the Canadian regulatory requirements set out in National Instrument 43-101 ("NI 43-101") and reviewed and approved by Kelly Malcolm, P.Geo., an Independent Qualified Person under NI 43-101. Mr. Malcolm is a technical advisor to the Company.

REFERENCES

Geophysical Survey Report on the Butt Township Property, Butt Township, District of Nipissing, Ontario, for Dan Patrie Exploration Ltd., Prepared by: L.D.S. Winter, P.Geo., 23 January 2012.

Ontario Mineral Deposits Inventory, December 1, 2017.

NI 43-101 Technical Report and August 2013 Mineral Resource Estimate, Kearney Graphite Property, Ontario, Canada, Authored by Greg Greenough, P.Geo., of Golder Associates, Effective Date August 30, 2013.

FOR THE THREE AND NINE MONTHS ENDED SEPTEMBER 30, 2020 Expressed in Canadian Dollars REPORT TO SHAREHOLDERS AND MANAGEMENT DISCUSSION AND ANALYSIS

SAIL POND PROJECT



Sail Pond Project Aera Viewing North from the South Mineralized Zone

PROPERTY PAYMENT

In consideration for the purchase of the Project, on signing of the Definitive Agreement (the "Agreement"), the Company issued to 58,991,254 common shares of the Company, representing approximately 19.9% of the then outstanding shares of the Company, to Altius Resources Inc. Altius also holds a 2% NSR royalty over the project. Other key conditions of the option purchase agreement include a minimum expenditure commitment on the project of \$500,000 within the first 12 months and \$1,000,000 within the first 3 years of entering into the agreement. Additionally, the Company will issue to Altius an additional \$200,000 in stock on the earlier of 12 months from the date of signing or on the completion of an equity financing of at least \$2,000,000

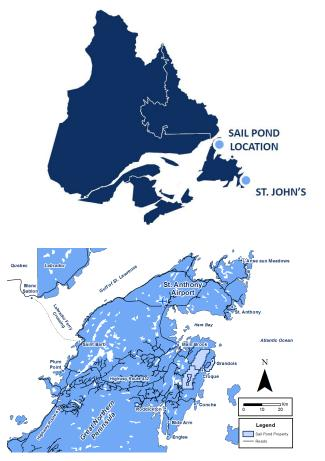
PROJECT HIGHLIGHTS

- Sterling Metals has the option to earn 100% of this project via \$500,000 in spending by October 2, 2021 and \$1,500,000 in spending by October 2, 2023.
- High-grade, silver, copper, lead and zinc associated with quartz-carbonate veining

FOR THE THREE AND NINE MONTHS ENDED SEPTEMBER 30, 2020 Expressed in Canadian Dollars REPORT TO SHAREHOLDERS AND MANAGEMENT DISCUSSION AND ANALYSIS

- Rock sample analysis of 2,030 g/t silver, 7% copper, 9% lead, 2.3% zinc and 0.5 g/t gold
- Two defined target zones combined strike-length of 9 km
- Discovered in 2016, no prior drilling and \$1,100,000 spent to date
- Large project area (13,500 Ha), road accessible and with nearby services and airport
- Straight forward provincial permitting process

PROJECT LOCATION

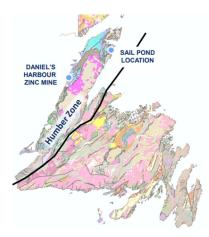


- 13,500 Ha project located on Newfoundland's Great Northern Peninsula, eastern Canada
- Easily accessible by a series of paved highways, forest access roads and trails
- Adjacent to many regional services and within 32 km of the St. Anthony regional airport
- Option to own 100% interest subject to a 2% NSR

FOR THE THREE AND NINE MONTHS ENDED SEPTEMBER 30, 2020 Expressed in Canadian Dollars

REPORT TO SHAREHOLDERS AND MANAGEMENT DISCUSSION AND ANALYSIS

GEOLOGICAL SETTING



- High-grade Ag plus Cu, Pb, and Zn mineralization found at Sail Pond unique for eastern Canada
- Laurentian Margin Humber Tectonostratigraphic Zone
- Geology records a prolonged geological history as part of the Appalachian Orogenic cycle
- Active to passive margin environments represented by Early Cambrian to Middle Ordovician rift-related siliciclastics to platformal carbonates
- Parautochthonous and allochthonous displacement resulting in westward verging folds and NE orientated thrust faults and shear zones
- Dominantly carbonate-hosted Zn ± Pb, Ag occurrences in the region; e.g. Daniel's Harbour 7 Mt @ 7.8% Zn (mined between 1975-1990); minor Cu occurrences

RECENT EXPLORATION WORK

- Preliminary prospecting and mapping definition of the two mineralized zones (South and North Zones), as well as additional occurrences
- Collection and multi-element analysis of > 250 rock grab samples from the main zones
- Structural study of the mineralized quartz veins and host rocks
- Characterization study of mineralization (petrography combined with SEM and multi-element analysis)
- Collection and analysis of 4021 B-horizon soil samples "real time" pXRF analysis, predominantly for Cu, Pb, Zn
- 17 excavations of new mineralized outcrop exposures for a total 1.28 Ha (6 in the South Zone, 11 in the North Zone) several sites left open for future use; all excavated areas photographed using a Drone and mapped; collection and multi-element analysis of 1034 channel samples (average length of 1.1 m)
- A NI 43-101 technical report was prepared on the project by Dr. Stephen Piercey of Memorial University (a copy of the NI 43-101 technical report can be found on the Company's website www.sterlingmetals.ca)

FOR THE THREE AND NINE MONTHS ENDED SEPTEMBER 30, 2020 Expressed in Canadian Dollars Report to Shapehol deps and Management Discus

REPORT TO SHAREHOLDERS AND MANAGEMENT DISCUSSION AND ANALYSIS

- A physical properties database was established for the major rock-types found within and around the mineralization zones (i.e. specific gravity, magnetic susceptibility, resistivity, chargeability)
- A 105 line-km grid was cut followed by an IP and Resistivity survey (Abitibi Geophysics)
- A small gravity survey was conducted in three areas (MES Geophysics Inc) following up on chargeability targets

QUALIFIED PERSON

The technical information in this MD&A has been prepared in accordance with the Canadian regulatory requirements set out in National Instrument 43-101 ("NI 43-101") and reviewed and approved by Roderick Smith, M.Sc., P.Geo., Chief Geologist for Altius Resources Inc., is the Qualified Person as defined by National Instrument 43-101, Standards of Disclosure for Mineral Projects. Mr. Smith is responsible for the scientific and technical data presented herein and has reviewed and approved this project summary. Mr. Smith is a Qualified Person under NI 43-101.

RESULTS OF OPERATIONS

	Three Months	Three Months		Nine Months	Nine Months	
	Ended	Ended	Percentage	Ended	Ended	Percentage
	Sep-30-2020	Sep-30-2019	Change	Sep-30-2020	Sep-30-2019	Change
Exploration costs	\$32,908	\$-		\$32,908	\$-	
General and administration	21,817	14,044	55.3%	65,825	47,229	39.4%
Professional and management fees	104,765	52,800	98.4%	236,373	158,589	49.0%
Net operating loss for the period	\$159,490	\$66,844	138.6%	\$335,106	\$205,818	62.8%
Foreign exchange (gain)	815	0	n/a	52,034	7,777	569.1%
Net (loss) for the period	(\$160,305)	(\$66,844)	139.8%	(\$387,140)	(\$213,595)	81.2%
Net (loss) per share basic	\$0.00	\$0.00	n/a	\$0.00	\$0.00	n/a
Foreign currency translation adjustments (gain) loss	\$0	\$0	n/a	\$0	\$0	n/a
Comprehensive (loss) for the period	(\$160,305)	(\$66,844)	139.8%	(\$387,140)	(\$213,595)	81.2%

A more detailed breakdown of General and Administration expenses is as follows:

	For the three m	For the three months ended September 30, Percentage		For the six mo	Percentage	
	Septemb			Percentage September 30,		
	2020	2019	Change	2020	2019	Change
Directors' fees	-	2,000	na	-	6,000	(100.0%)
Listing and transfer agent fees	7,667	1,882	307.4%	22,426	11,020	103.5%
Insurance (D&O and P&C)	1,492	1,545	(3.4%)	4,444	4,635	(4.1%)
Office	9,677	9,236	4.8%	31,430	22,728	38.3%
Gain on sale of equipment	-	(2,500)		-	(2,500)
Travel and entertainment	-	507	na	2,668	2,759	(3.3%)
	\$ 18,836	\$ 12,670	48.7%	\$ 60,968	\$ 44,642	36.6%

The net loss for the three months ended September 30, 2020 was (\$160,305) (net loss of (\$387,140) for the nine months ended September 30, 2020) compared to a net loss of (\$66,844) for the three months ended September 30, 2019 (net loss of (\$213,595) for the nine months ended September 30, 2019. The increase in net loss during the three months ended September30, 2020 can be attributed to an increase in exploration activity during the period where the Company employed the services of consultants to assist it in evaluating potential opportunities for additional exploration activities and an increase in legal and professional fees associated with corporate activities (Name change, share consolidation etc.) that was in process during the period.(See subsequent events). In addition, during the nine months ended September 30, 2020, the Company recorded a realized FX loss as a result of the decrease in the value of the Canadian Dollar compared to the US Dollar. The Company incurred a loss of \$51,219

FOR THE THREE AND NINE MONTHS ENDED SEPTEMBER 30, 2020 Expressed in Canadian Dollars REPORT TO SHAREHOLDERS AND MANAGEMENT DISCUSSION AND ANALYSIS

on the revaluation of its US Dollar denominated liabilities as at June 30, 2020. These liabilities were fully repaid in August 2020 on the closing of the recently completed financing.

Other costs and expenses

The Company curtailed much of its investor relations activity with outside consultants during the period as members of the management team became more active in these activities when compared to the prior period.

SUMMARY OF QUARTERLY RESULTS

Three months ended	30-Sep-20	30-Jun-20	31-Mar-20	31-Dec-19	30-Sep-19	30-Jun-19	31-Mar-19	Dec-31-2018
\$	\$\$		\$\$		\$	\$	\$	
Total revenue	-	-	-	-	-	-	-	-
Profit (loss) for the period	(\$160,305)	(\$106,035)	(\$120,800)	(\$63,989)	(\$66,844)	(\$65,521)	(\$81,230)	(\$293,986)
Comprehensive profit (loss)	(\$160,305)	(\$106,035)	(\$120,800)	(\$63,989)	(\$66,844)	(\$65,521)	(\$81,230)	(\$293,986)
Income (loss) per share	\$0.00	\$0.00	\$0.00	\$0.00	\$0.00	\$0.00	\$0.00	\$0.00
Total assets	\$823,885	\$517,967	\$636,673	\$758,255	\$749,341	\$784,798	\$884,564	\$929,667
Working capital (deficiency)	\$435,719	(\$848,563)	(\$770,702)	(\$599,903)	(\$510,914)	(\$444,070)	(\$312,949)	(\$231,719)

The comprehensive loss for the three months ended September 30, 2020 was comprised of exploration costs, legal and professional fees and general and administration costs incurred during the period. The comprehensive loss for the three months ended June 30, 2020 was comprised of exploration costs, legal and professional fees and general and administration costs incurred during the period and realized foreign exchange losses in the amount of \$51,219 on the revaluation of US Dollar denominated assets and liabilities as at June 30, 2020. The loss incurred during the three months ended March 31, 2020 was comprised of general and administration costs incurred during the period and realized foreign exchange loss in the amount of \$49,228 on the revaluation of US Dollar denominated assets and liabilities as at March 31, 2020. The large loss was a result of the deterioration of the Canadian Dollar relative to the US Dollar during the period.

Selected Annual Information	Dec-31-2019	Dec-31-2018	Dec-31-2017	Dec-31-2016	Dec-31-2015
	\$	\$	\$	\$	\$
Total assets	720,755	929,667	22,246,423	21,480,796	18,957,052
Total liabilities	\$1,055,059	\$1,011,386	\$4,617,828	\$2,825,465	(\$1,733,178)
Loss for the period	(\$275,585)	(\$21,449,778)	(\$2,438,621)	(\$3,095,022)	(\$1,420,371)
Comprehensive loss	(\$275,585)	(\$21,074,983)	(\$4,158,802)	(\$3,121,594)	(\$1,898,868)
Loss per share	\$0.00	(\$0.18)	(\$0.03)	(\$0.06)	(\$0.12)

FOR THE THREE AND NINE MONTHS ENDED SEPTEMBER 30, 2020 Expressed in Canadian Dollars REPORT TO SHAREHOLDERS AND MANAGEMENT DISCUSSION AND ANALYSIS

	В	Butt Township		
Carrying value				
Balance January 1, 2019	\$	150,000	\$150,000	
Additions for cash payments		25,000	25,000	
Additions for shares		25,000	25,000	
Additions - exploration expenditures		65,600	65,600	
Balance December 31, 2019		\$265,600	\$265,600	
Additions for cash payments		-	-	
Additions for shares		-	-	
Additions - exploration expenditures		-	-	
Balance September 30, 2020		\$265,600	\$265,600	

EXPLORATION AND EVALUATION ASSETS

The Company is presently in negotiations with Griftco to further extend the time required to complete the exploration expenditures on the property. Should the Company not be successful the property would revert back to Griftco and the Company would incur an impairment charge of \$265,600, representing the Company's carrying value of the Butt Township property.

The Company capitalized the payment of \$50,000 in cash and the issuance of 5,000,000 shares to Griftco under the Butt Township Option Agreement that was entered into on August 24, 2018. During the year ended December 31, 2019 the Company capitalized the payment of \$25,000 and the issuance of 2,500,000 shares to Griftco under the terms of the Butt Township Option Agreement and incurred exploration expenditures of \$65,600 related to conducting airborne magnetic surveys and compiling a report on the findings of the survey in order to help guide additional exploration activity that the Company anticipates carrying out on the project

The following is required to exercise the option:

- the payments of \$50,000 (paid) and the issuance of 5,000,000 (issued) common shares to Griftco on September 27, 2018, the date the TSX-V granted approval of the transaction (the "Effective Date");
- the payment of \$25,000 (paid), the issuance of 2,500,000 (issued) common shares to Griftco on or before the first anniversary of the Effective Date; The Company incurred \$65,600 in exploration expenditures on the property up to December 31, 2019 and had until August 20, 2020 to incur an additional \$134,400 in exploration expenditures on the property;
- the payment of \$25,000, the issuance of 2,500,000 Common Shares to Griftco and the Company incurring a further \$200,000 in expenditures on the Property on or before the second anniversary of the Effective Date; and
- the payment of \$25,000, the issuance of 2,500,000 Common Shares to Griftco and the Company incurring a further \$500,000 in expenditures on the Property on or before the third anniversary of the Effective Date.

Payments required under the Butt Township		Exploration	Number of	
Property Option Agreement	Cash Payments	Expenditures	Consideration Shares	
On or before August 20, 2020	-	\$134,400	_	
On or before September 17, 2020	25,000	200,000	2,500,000	
On or before September 17, 2021	25,000	500,000	2,500,000	
Total	\$50,000	\$834,400	5,000,000	

FOR THE THREE AND NINE MONTHS ENDED SEPTEMBER 30, 2020 Expressed in Canadian Dollars REPORT TO SHAREHOLDERS AND MANAGEMENT DISCUSSION AND ANALYSIS

OUTSTANDING SHARES

As at the date of this report the Company had 29,617,168 common shares outstanding, options outstanding of 679,500 and 3,115,895 warrants outstanding (see subsequent events for a description of the share consolidation that took place on November 6, 2020)

FINANCIAL POSITION AND LIQUIDITY

As at September 30, 2020 the Company's financial instruments consist of cash, sales tax recoverable; accounts payable and accrued liabilities. The Company has no speculative financial instruments, derivatives, forward contracts or hedges.

As at September 30, 2020 the Company had a working capital of \$435,719 compared to working capital deficiency of (\$599,903) as at December 31, 2019.

FINANCIAL INSTRUMENTS AND RISK MANAGEMENT

a) Financial instrument classification and measurement

Financial instruments of the Company carried on the Interim Condensed Consolidated Statement of Financial Position are carried at amortized cost with the exception of cash and cash equivalents, which is carried at fair value. There are no significant differences between the carrying value of financial instruments and their estimated fair values as at September 30, 2020 and December 31, 2019 due to the immediate or short-term maturities of the financial instruments.

b) Fair values of financial assets and liabilities

The Company's financial instruments include cash, sales tax recoverable, accounts payable and accrued liabilities. At September 30, 2020, the carrying value of cash and cash equivalents investments is fair value. Accounts payable and accrued liabilities approximate their fair value due to their short-term nature.

c) Credit risk

Credit risk is the risk that one party to a financial instrument will fail to discharge an obligation and cause the other party to incur a financial loss. It is management's opinion that the Company is not exposed to significant credit risk arising from these financial instruments. The Company limits credit risk by entering into business arrangements with high credit-quality counterparties. Thus, the credit risk associated with other receivables is also considered to be negligible.

FOR THE THREE AND NINE MONTHS ENDED SEPTEMBER 30, 2020 Expressed in Canadian Dollars REPORT TO SHAREHOLDERS AND MANAGEMENT DISCUSSION AND ANALYSIS

d) Interest rate risk

Interest rate risk is the risk of losses that arise as a result of changes in contracted interest rates. The Company is not exposed to significant interest rate risk.

e) Currency risk

The Company operates internationally and is exposed to foreign exchange risk arising from various currency exposures. The Company incurs certain expenditures in Paraguayan Guarani and in US dollars. Foreign exchange risk arises from future commercial transactions and recognized assets and liabilities denominated in a currency that is not the functional currency of the Company or subsidiary that holds the financial asset or liability. The Company's risk management policy is to review its exposure to non-Canadian dollar forecast operating costs on a case-by-case basis. The majority of the Company's forecast operating costs are in Canadian dollars. The risk is measured using sensitivity analysis and cash flow forecasting.

The carrying amount of foreign currency financial assets and liabilities in Canadian dollars as at September 30, 2020 was as follows:

Canadian Dollar amounts of foreign currency assets and liabilities

	Assets	Liabilities
US Dollars	\$13,395	\$0

Based on the financial instruments held as at September 30, 2020 a 10% shift in the Canadian dollar against these foreign currencies, with all other variables held constant, would result in an impact of \$1,340 on the Company's loss for the nine months ended September 30, 2020. The Company's deficit would have changed by \$1,340 had the Canadian dollar shifted by 10% as a result of foreign exchange effect on translation of non-Canadian dollar denominated financial instruments.

f) Liquidity risk

Prudent liquidity risk management implies maintaining at all times sufficient cash, liquid investments and committed credit facilities to meet the Company's commitments as they arise. The Company manages liquidity risk by maintaining adequate cash reserves and by continuously monitoring forecast and actual cash flows. Where insufficient liquidity may exist, the Company may pursue various debt and equity instruments for short or long-term financing of its operations.

As at September 30, 2020, the Company had a working capital of 435,719 (December 31, 2019 – (599,904)) and anticipates that operating activities will not provide sufficient funds to cover all the Company's expenditures for the next 12 months. Cash constraints have caused the Company to consider financing alternatives while contemplating minimal shareholder dilution.

The Company's potential sources of cash flow in the upcoming year will be, possible equity financings, loans, lease financing and entering into joint venture agreements, or any combination thereof.

FOR THE THREE AND NINE MONTHS ENDED SEPTEMBER 30, 2020 Expressed in Canadian Dollars REPORT TO SHAREHOLDERS AND MANAGEMENT DISCUSSION AND ANALYSIS

RISKS RELATED TO PROPERTY TITLE

Although the Company has taken steps to verify the title to the properties on which it is conducting its exploration, development and mining activities, these procedures do not guarantee the Company's title. Property title may be subject to government licensing requirements or regulations, unrestricted prior agreements, unregistered claims, aboriginal land claims and non-compliance with regulatory and environmental requirements. The Company's mining and exploration activities are subject to laws and regulations relating to the environment, which are continually changing, and generally becoming more restrictive. The Company believes its operations are materially in compliance with all applicable laws and regulations. The Company has made, and expects to make in the future, expenditures to remain in compliance.

CAPITAL RESOURCES

The Company has no recent history of profitable operations. Therefore, it is subject to many risks common to comparable companies, including under-capitalization, cash shortages and limitations with respect to personnel, financial and other resources as well as a lack of adequate revenues.

It will be necessary for the Company to arrange for additional financing to meet its on-going exploration and overhead requirements.

Management believes it will be able to raise equity capital as required in the long term, but recognizes the risks attached thereto. Although the Company successfully completed a financing during the current period, there can be no assurance that it will be able to obtain adequate financing in the future or that the terms of such financing may be favourable.

CAPITAL MANAGEMENT

The Company's capital consists of shareholders' equity. The Company's objective when managing capital is to maintain adequate levels of funding to support the development of its businesses and maintain the necessary corporate and administrative functions to facilitate these activities. This is done primarily through equity financing, selling assets, and incurring debt. Future financings are dependent on market conditions and there can be no assurance the Company will be able to raise funds in the future. The Company invests all capital that is surplus to its immediate operational needs in short-term, highly liquid, high-grade financial instruments. There were no changes to the Company's approach to capital management during the period. The Company is not subject to externally imposed capital requirements. The Company does not currently have adequate sources of capital to complete its exploration plan, current obligations and ultimately the development of its business, and will need to raise adequate capital by obtaining equity financing, selling assets and incurring debt. The Company may raise additional debt or equity financing in the near future to meet its current obligations.

OFF-BALANCE SHEET ARRANGEMENTS

The Company has no off-balance sheet arrangements as at September 30, 2020 and as at the date hereof.

FOR THE THREE AND NINE MONTHS ENDED SEPTEMBER 30, 2020 Expressed in Canadian Dollars REPORT TO SHAREHOLDERS AND MANAGEMENT DISCUSSION AND ANALYSIS

RELATED PARTY TRANSACTIONS

Related party transactions not disclosed elsewhere in the notes to financial statement are as follows:

		Remuneration or	Share based Inclu	ided in accounts
Name and principal position	Year	fees ⁽¹⁾	payments ⁽¹⁾	payable ⁽¹⁾
Mathew Wilson, CEO - management fees ²	2020	\$90,000	\$ -	-
	2019	90,000	-	\$56,500
Dennis Logan, CFO - management fees ²	2020	\$45,000	\$ -	-
	2019	56,000	-	\$34,550
Directors -director fees	2020	\$ -	\$ -	\$2,000
	2019	6,000	-	\$12,000

⁽¹⁾ Amounts disclosed were paid or accrued to the related party during the nine months ended September 30, 2020 and 2019.

(2) Amounts paid to the individuals indirectly through companies controlled by the related party.

These transactions were in the normal course of operations and are measured at their exchange amount, which is the amount of consideration established and agreed to by the related parties.

SEGMENTED INFORMATION

The Company operates in a single reportable operating segment – the acquisition, exploration and development of mineral properties.

As at September 30, 2020 all of the Company's non-current assets were located in Canada. As at December 31, 2019, all of the Company's non-current assets were located in Canada.

MANAGEMENT

The Company is dependent upon the personal efforts and commitments of its existing management. To the extent that management's services would be unavailable for any reason, a disruption to the operations of the Company could result, and other persons would be required to manage and operate the Company.

NEW ACCOUNTING STANDARDS AND INTERPRETATIONS

New Accounting Standards Issued and Adopted in the Current Period and recent Accounting pronouncements not yet adopted

Recent Accounting Pronouncements not yet adopted

There are no new IFRS and/or International Financial Reporting Interpretations Committee ("IFRIC") pronouncements that are effective for the first time for fiscal 2019 or 2020 that have not already been adopted that would be expected to have a material effect on the Company.

RISK FACTORS

Companies operating in the mining industry face many and varied kinds of risks. While risk management cannot eliminate the impact of all potential risks, the Company strives to manage such risks to the extent possible and practical. Following are the risk factors most applicable to the Company:

Exploring and developing mineral resource projects bears a high potential for all manner of risks. Additionally, few exploration projects successfully achieve development due to factors that cannot be predicted or foreseen. Moreover, even one such factor may result in the economic viability of a project being detrimentally impacted such that it is neither feasible nor practical to proceed. The Company closely monitors its activities and those factors that

FOR THE THREE AND NINE MONTHS ENDED SEPTEMBER 30, 2020 Expressed in Canadian Dollars REPORT TO SHAREHOLDERS AND MANAGEMENT DISCUSSION AND ANALYSIS

could impact them, and employs experienced consulting, engineering, insurance and legal advisors to assist in its risk management reviews.

Although the Company has taken steps to verify the title to mineral properties in which it has an interest, in accordance with industry standards for the current stage of exploration of such properties, these procedures do not guarantee the Company's title. Property title may be subject to unregistered prior agreements or transfers and title may be affected by undetected defects.

There can be no guarantees that the Company will be able to obtain or maintain all the necessary licenses and permits to extract and process minerals, explore, develop, or maintain its continued operations, or that the Company will be able to comply with all the conditions imposed.

The Company files applications in the ordinary course to renew the permits associated with its mining and exploration licenses that it deems necessary and/or advisable for the continued operation of its business. Certain of the Company's permits to operate that are associated with the mining license are currently under application for renewal. There is no guarantee that the Company will be able to renew any or all of the necessary permits in order to continue operating and conducting exploration activities on areas covered by licenses and permits that are not renewed or are revoked.

At present the principal activity of the Company is the exploration and development of resource properties. The feasible development of such properties is highly dependent upon the price of ore commodities. A sustained and substantial decline in these commodity prices could result in the write-down, termination of exploration and development work or loss of its interests in identified resource properties. Although such prices cannot be forecasted with certainty, the Company carefully monitors factors that could affect these commodity prices in order to assess the feasibility of its resource projects.

The success of exploration programs, development programs and other transactions related to mining concessions could have a significant impact on the need for capital. If the Company decides to develop one of its properties, it must ensure that it has access to the required capital. The Company could finance its need for capital by using working capital, by arranging partnerships or other arrangements with other companies, through equity financing, by taking on long-term debt or any combination thereof.

The recent outbreak of the coronavirus, also known as "COVID-19", has spread across the globe and is impacting worldwide economic activity. Conditions surrounding the coronavirus continue to rapidly evolve and government authorities have implemented emergency measures to mitigate the spread of the virus. The outbreak and the related mitigation measures may have an adverse impact on global economic conditions as well as on the Company's business activities. The extent to which the coronavirus may impact the Company's business activities will depend on future developments, such as the ultimate geographic spread of the disease, the duration of the outbreak, travel restrictions, business disruptions, and the effectiveness of actions taken in Canada and other countries to contain and treat the disease. These events are highly uncertain and as such, the Company cannot determine their financial impact at this time.

SUBSEQUENT EVENTS

On October 2, 2020 the Company announced that it had formally entered into an option agreement to purchase 100% with Altius Resources Inc. for the Sail Pond silver-copper-lead-zinc project on the Great Northern Peninsula of Newfoundland from Altius Resources Inc. In consideration for the purchase of the Project, on signing of the Definitive Agreement (the "Agreement"), the Company issued to 58,991,254 common shares of the Company, representing approximately 19.9% of the then outstanding shares of the Option purchase agreement include a minimum expenditure commitment on the project of \$500,000 within the first 12 months and \$1,000,000 within the first 3 years of entering into the agreement. Additionally, the Company will issue to Altius an additional \$200,000 in stock on the earlier of 12 months from the date of signing or on the completion of an equity financing of at least

FOR THE THREE AND NINE MONTHS ENDED SEPTEMBER 30, 2020 Expressed in Canadian Dollars REPORT TO SHAREHOLDERS AND MANAGEMENT DISCUSSION AND

\$2,000,000. As part of the Agreement Altius delivered to the Company an updated national instrument 43-101 on the property. The transaction was approved by the TSX Venture Exchange.

On November 6, 2020 the Company announced that it had filed articles of amendment and changed its name to Sterling Metals Corp. from Latin American Minerals Inc. In addition to the name change, the Company also completed a consolidation of its issued and outstanding shares on the basis of ten (10) pre-consolidation Common Shares for one (1) post-consolidation Common Share. The name change and share consolidation were approved by shareholders of the Company at its annual and special meeting held on October 20, 2020. On November 10, 2020, the common shares commenced trading on the TSX-Venture Exchange under the new ticker symbol SAG. Following the consolidation, the Company now has 29,617,168 common shares issued and outstanding. The change in the number of issued and outstanding Common Shares resulting from the Consolidation has not materially affected any shareholder's percentage ownership in the Company.

On November 23, 2020, the Comapny announced that it had entered into an agreement with Stephen Avenue Securities Inc. (the "Agent"), as sole agent and sole bookrunner, in connection with a "best efforts" private placement through the issuance of units (each, a "Unit") at a price of \$0.30 per Unit, flow-through units (each, a "FT Unit") at a price of \$0.35 per FT Unit and charity flow-through units (each, a "Charity FT Unit") at a price of \$0.39 per Charity FT Unit for aggregate gross proceeds of up to \$3,000,000 (the "Offering. Each Unit shall be comprised of one common share ("Common Share") in the capital of the Company and one Common Share purchase warrant ("Warrant") of the Company. Each Warrant shall entitle the holder thereof to acquire one Common Share at a price of \$0.45 for a period of two (2) years from the closing date (the "Closing Date") of the Offering. Each FT Unit shall be comprised of one Common Share, issued on a flow-through basis ("FT Share") and one Warrant, issued on a non-flow-through basis, having the same terms as the Warrants partially comprising the Units. Each Charity FT Unit shall be comprised of one Common Share, issued on a flow-through basis ("Charity FT Share") and one Warrant, having the same terms as the Warrants comprising the Units. The FT Shares and the Charity FT Shares will qualify as "flow-through shares" within the meaning of subsection 66(15) of the Income Tax Act (Canada).

As consideration for the services provided by the Agent in connection with the Offering, the Company will pay a cash commission of 8% of the gross proceeds of the Offering; and (ii) broker warrants ("Broker Warrants") in an amount equal to 8% of the number of Units, FT Units and Charity FT Units issued pursuant to the Offering, exercisable at a price of \$0.30 per Common Share for a period of two (2) years following the Closing Date.

APPROVAL

ANALYSIS

The Board of Directors of the Company has approved the disclosure contained in this Management Discussion and Analysis on November 30, 2020.

FOR THE THREE AND NINE MONTHS ENDED SEPTEMBER 30, 2020 Expressed in Canadian Dollars REPORT TO SHAREHOLDERS AND MANAGEMENT DISCUSSION AND ANALYSIS

A CAUTIONARY NOTE

This document contains "forward-looking information" which may include, but is not limited to, statements with respect to the future financial or operating performance of the Corporation, its subsidiaries and its projects, the future supply, demand, inventory, production and price of minerals, the estimation of reserves and resources, the realization of reserve estimates, the timing and amount of estimated future production, costs of production, capital, operating and exploration expenditures, costs and timing of the development of new deposits, costs and timing of future exploration, requirements for additional capital, government regulation operations, environmental risks, reclamation expenses, title disputes or claims, limitations of insurance coverage and the timing and possible outcome of pending litigation and regulatory matters.

Often, but not always, forward-looking statements can be identified by the use of words such as "plans", "expects", "is expected", "budget", "scheduled", "estimates", "forecasts", "intends", "anticipates", or "believes" or variations (including negative variations) of such words and phrases, or state that certain actions, events or results "may", "could", "would", "might" or "will" be taken, occur or be achieved. Forward-looking statements involve known and unknown risks, uncertainties and other factors which may cause the actual results, performance or achievements of the Corporation and/or its subsidiaries to be materially different from any future results, performance or achievements expressed or implied by the forward-looking statements. Such factors include, among others, general business, economic, competitive, political and social uncertainties; the actual results of current exploration activities; actual results of reclamation activities; conclusions of economic evaluations; changes in project parameters as plans continue to be refined; future prices of resources; possible variations of ore grade or recovery rates; failure of plant, equipment or processes to operate as anticipated; accidents, labour disputes and other risks of the resource industry; political instability, insurrection or war; delays in obtaining governmental approvals or financing or in the completion of development or construction activities. Although the Corporation has attempted to identify important factors that could cause actual actions, events or results to differ materially from those described in forward-looking statements, there may be other factors that cause actions, events or results to differ from those anticipated, estimated or intended. There can be no assurance that forward-looking statements will prove to be accurate, as actual results and future events could differ materially from those anticipated in such statements. Accordingly, readers should not place undue reliance on forward-looking statements.

Respectfully submitted on behalf of the Board of Directors,

<u>"Mathew Wilson"</u> MathewWilson President & CEO